# Jonas RH/LH Corner

Assembly Instructions - Please keep for future reference

889 / 4184

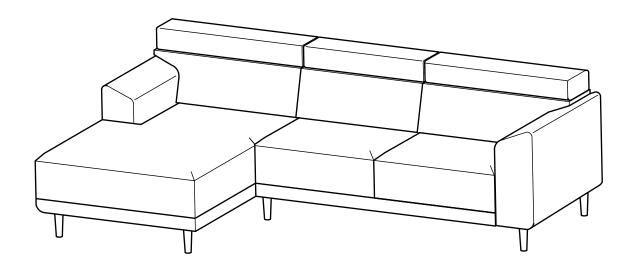
888 / 5612

886 / 6057

880 / 3209

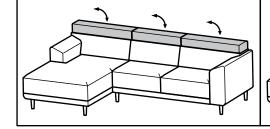
889 / 5028

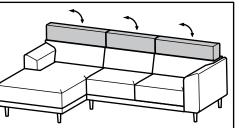
915 / 9172



#### Dimension

Width - 291m Length - 172cm Height - 91cm





#### Important - Please read these instructions fully before starting assembly

If you need help or have damaged or missing parts, call the **Customer Helpline**: Argos = 0345 601 2895



### Safety and Care Advice

#### Important - Please read these instructions fully before starting assembly

- Make sure you have enough space to layout the parts before starting.
- Parts of the assembly will be easier with 2 people.
- Assemble the item as close to its final position (in the same room) as possible.
- Assemble on a soft level surface to avoid damaging the unit or your floor.
- Dispose of all packaging carefully and responsibly.

#### **Care and maintenance**


- Only clean using a damp cloth and mild detergent,do no use bleach or abrasive cleaners.
- This product should not be discarded with household waste.
   Take to your local authority waste disposal centre.

Note:if required the next page can be cut out and used as reference throughout the assembly. Keep this page with these instructions for future reference.

# Components - Fittings

### Please check you have all the fittings listed bellow

**Note:** the quantities below are the correct amount to complecte the assembly. In some cases more fittings may be supplied than are required.



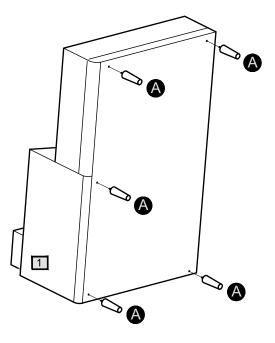
# **Assembly Instructions**

### Step 1

#### **Attaching legs**

Insert Legs A into Longchair

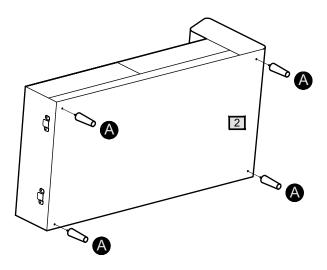
1 and rotate to right.



### Step 2

#### Attaching legs

Insert Legs A into Sofa 2 and rotate to right.



If you need help or have damaged or missing parts, call the **Customer Helpline**: Argos = 0345 601 2895

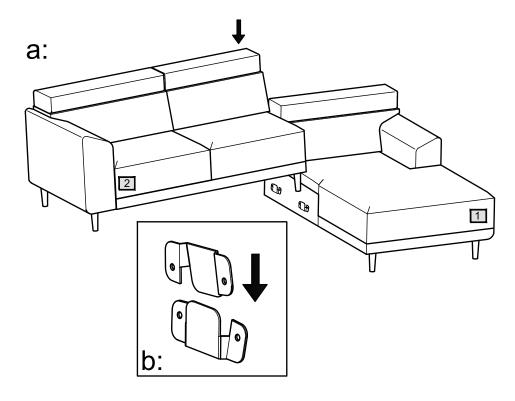
### **Assembly Instructions**

### Step 3

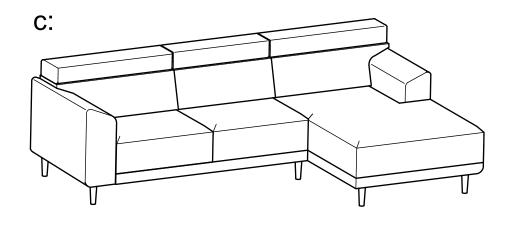
**Attaching parts** 

a:Lift up Part 2.

**b:**Fit the metal joining plates of Part 2 in to Part 1 metal plates and lower Part 2 until the metal plates are secured.



**c:**Overall view of the ready assembled furniture, composed of Part 1 and Part 2.

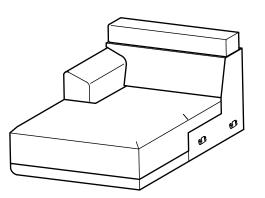


Assembly is complete.

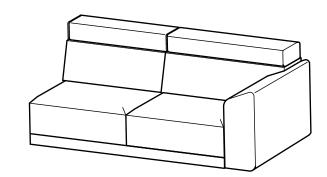
# Components - Parts

If you have damaged or missing components, call the **Customer Helpline:** Argos = 0345 601 2895

### Please check you have all the parts listed below



1 Longchair (172x106cm)



2 Sofa (186x91cm)



`