

# Alba Flip Phone Instruction manual



You'll soon be up and running Looking forward to your new Alba Flip Phone? Great. Then let's get you started. Just follow this simple step-by-step guide and you'll be good to go.

## Help and Guidance

We're here to help you get the most from your Alba Flip Phonet. Should you require any guidance, a simple solution can often be found online at: www.argos-support.co.uk

If you still require further assistance, call one of our experts on 0207 744 0346.

If you require any technical guidance or find that your product is not operating as intended, a simple solution can often be found in the 2 ALBA

## Contents

| Safety information                    | Adjusting the volume during a call      | 31  |
|---------------------------------------|---|-----|
| Getting to know your Alba Flip Phone1 | Accessing all menus                     | 31  |
|                                       |   | 32  |
|                                       | To Calling a recently dialled number    | 32  |
| D : 1 : 1                             | Adding a new contact                    | .32 |
| D. I. I. I. I.                        | - Creating an SMS                       | 33  |
| A 1.17                                | - Product support                       | .35 |
| Union the decline station             | roubleshooting                          | .36 |
|                                       | <ul> <li>Help and assistance</li> </ul> | 37  |
| Hairan varus Alba Elia Dlassa         | Environmental considerations            | 38  |
|                                       | Your Alba guarantee                     | 39  |
| 3                                     |   |     |
| Making a call                         |   |     |
| Answering a call3                     | 1                                       |     |

**Troubleshooting** section of these instructions, or online at **www.argos-support.co.uk** If you still require further assistance, call one of our experts on 0207 744 0346.



# Safety information

.



## Safety information

Important - Please read these instructions fully before installing or operating

## Warranty and Limited Liability

In this document, with regard to the use of the name "Alba", Alba is a brand owned by Argos Ltd, 489 – 499 Avebury Boulevard, Milton Keynes, MK9 2NW.

This product is sold with a limited warranty and specific remedies are available to the original purchaser in the event the product fails to conform to the limited warranty. Manufacturer's liability may be further limited in accordance with its sales contract. Nothing in this document affects the consumers statutory rights under UK law, in particular Sale of Goods Act 1979 (as Amended), Consumer Rights Act 2015 and Consumer Contract (Information, Cancellation and Additional Charges) Regulations 2013. In general, and in an non-limited manner, the manufacturer shall not be responsible for

In general, and in an non-limited manner, the manufacturer shall not be responsible for product damages caused by natural disasters, fire, static discharge, misuse, abuse, neglect, improper handling or installation, unauthorized repair, alteration or accident. In no event shall the manufacturer be liable for loss of data stored on disk media unless the cause is proven to be a defective product or a defect in any digital content supplied with the unit. Please see Argos.co.uk for a complete statement of warranty rights, remedies and limitation of liability.

If you require any technical guidance or find that your product is not operating as intended, a simple solution can often be found in the 6 ALBA Safety information

Furthermore, the warranty as far as is permitted by law does not apply to:

- 1. Damages or problems resulting from misuse, abuse, accident, alteration or incorrect electrical current or voltage.
- 2. Any product tampered-with or damaged warranty seal or serial number label.
- 3. Any product without a warranty or serial number label.

The end user is required to use this product only in conformity with its original purpose and is strictly forbidden to make any technical modifications that could potentially impinge on the rights of third parties. Any modification to the hardware, software, or physical enclosure of the product must be approved in writing by Alba. Non approved modified products are subject to the withdrawal of any or all guarantee clauses. In the event that your product ceases to operate within 24 months of purchase, return it along with all accessories to your place of purchase along with proof of purchase for either a free repair, replacement or refund to be determined by Alba on receipt of your faulty device. This Guarantee is provided by Argos Ltd, 489 – 499 Avebury Boulevard MK9 2NW, and does not affect your consumer rights.

#### Lithium-ion Battery Caution

This product is equipped with a Lithium-Ion battery. Do not pierce, open, disassemble it, or use it in a humid and/or corrosive environment. Do not put, store or leave your product in or near sources of heat, in direct strong sunlight, in a high temperature location, in a pressurized container or in a microwave oven. Do not expose it to temperatures over 60 C (140 F). If the battery leaks and you come into

Troubleshooting section of these instructions, or online at www.argos-support.co.uk If you still require further assistance, call one of our experts on 0207 744 0346.

contact with the leaked fluids, rinse thoroughly with water and seek medical attention immediately. Failure to follow these instructions could cause the Lithium-Ion battery to leak acid, become hot, explode or ignite and cause injury and/or damage.

## Optimising battery performance

Do not leave your battery charging for more than one day. Doing so runs the risk of overcharging the battery and shortening its total life span. If the device is not used for an extended period of time, the battery will slowly discharge and the device will need to be recharged before using again. Unplug the charger from the wall when it is not being used. Use only a Alba approved battery in the device.

## Warnings and Safety Instructions

#### Caution

To prevent risks of electric shock, this unit must only be opened by qualified service personnel. Power off and disconnect the power supply cable before opening the unit.

## Warning

To prevent fire or shock hazard, do not expose the unit to rain or moisture.

Use of this product is for personal use only. Copying CDs or loading music, video, or picture files for sale or other business purposes is or may be a violation of copyright law.

Copyrighted materials, works of art, and/or presentations may require authorization

If you require any technical guidance or find that your product is not operating as intended, a simple solution can often be found in the 8 ALBA Safety information to be fully or partially recorded. Please be aware of all such applicable laws concerning the recording and use of such for your country and jurisdiction.

## Safety

For driving safety, only a passenger should operate the device when the car is in motion and not the driver. Laws governing the usage of electronic devices by the driver may be applicable in your jurisdiction and/or country.

## Install your Alba product carefully

Make sure your Alba product and its accessories are solidly secured when you are using them in a car. Avoid mounting your Alba device and its accessories near the airbag opening areas. Equipment that is not securely fixed in a car could result in serious injury when the airbag activates. Handle the batteries and charger with care and respect the recycling instructions. Use only Alba certified batteries and charger for your Alba product. Using batteries or a charger that is not certified by Alba can result in serious injury or damage your product. Never throw a battery into a fire. See your current local regulations for information on battery recycling.

Never put your Alba device inside of, or on top of, a heating device such as microwave oven, toaster oven, or heater. When batteries heat up, there is a risk of explosion. Be careful to never crush or perforate the battery. Avoid exposing the battery to high external pressure which could provoke an internal short-circuit and overheating.

Troubleshooting section of these instructions, or online at www.argos-support.co.uk If you still require further assistance, call one of our experts on 0207 744 0346.



Use only accessories that are Alba branded or recommended by Alba. The use of incompatible accessories with the Alba device can cause injury. Handle your Alba product with care. Keep your product away from any sources of humidity. This can seriously damage the device. Do not manipulate your Alba device with wet hands. Any damage done to the device due to its contact with water voids your guaranty. Do not use or store your product in an area that is dusty or dirty. This can deteriorate the components in your device. Your Alba device is a complex electronic product. Keep it protected from falls and physical shock. Do not subject it to violent movements

Do not paint your product. Doing so could make movable parts unusable and reduce or limit its functionality. Only Alba certified technicians are qualified to repair your Alba device. In calling upon non qualified persons to repair your Alba product, you run the risk of damaging your device and voiding your guarantee, this does not affect your consumer rights.

#### Avoid interference with other electronic products

Your Alba device radiates radio frequency (RF) signals that could interfere with the functioning of other electronic devices that are insufficiently or incorrectly protected from RF energy, such as pacemakers, hearing aids, medical devices, or any other electronic device found in your home or car. Contact the maker of the maker of the equipment to resolve any possible interference problems.

If you require any technical guidance or find that your product is not operating as intended, a simple solution can often be found in the 10 ALBA Safety information

#### Other Security Instructions

Always manipulate your Alba device with care. Keep it in a clean environment away from dust. Do no expose the device to extreme temperatures. Do not drop or throw the device. Do not allow the device to come in close contact to a flame.

#### Child protection

This device is not a toy. Keep the device away from babies and infants, young children should only use the item under adult supervision. Unsupervised play can lead to injury or damage to the device. The mains adapter should be connected to the power supply close to the equipment and be easily accessible. To isolate the unit from power switch off power to the mains adapter and disconnect it from the power supply before disconnecting the USB lead from the product.

#### Electrostatic Discharge (ESD)

Normal functioning of the product may be disturbed by ESD. If so, simply reset the product to resume normal operation by following the instruction manual. During file transmission, please handle with care and operate in a static-free environment.

#### Avoiding Hearing Damage

A

This product respects the current regulations for limiting the output volume of consumer audio devices to a safe level. It must be only used with earphones complying with the EN 50332 norm. By listening to your device with

headphones or earbuds at high volumes, you run the risk of permanent damage to your ears. Even if you get used to listening at high volumes and it seems normal to you, you still risk the possibility of damaging your hearing. Reduce the volume of your device to a reasonable level to avoid permanent hearing damage. If you hear ringing in your ears, reduce the volume or shut off your device and see a doctor

#### doctor. Copyright Notice

Copyright Argos Limited © 2016. All rights reserved.

This document may not, in whole or part, be copied, photocopied, reproduced, translated or reduced to any electronic medium or machine-readable form without prior consent, in writing, from Argos Limited. All brands and products names are registered trademarks and the property of their respective owners. Specifications are subject to change without notification. Errors and omissions accepted. Images and

subject to change without notification. Errors and omissions accepted. Images and illustrations may not always match contents.

#### Disclaimer of warranty:

To the extent allowed by applicable law, representations and warranties of non-

If you require any technical guidance or find that your product is not operating as intended, a simple solution can often be found in the 12 ALBA Safety information infringement of copyrights or other intellectual property rights resulting from the use of the product under conditions other than as here above specified, are hereby excluded.

#### End user license agreement for Alba software

PLEASE CAREFULLY READ THE BELOW TERMS AND CONDITIONS OF THE END USER LICENSE AGREEMENT (EULA) BEFORE USING YOUR Alba PRODUCT. THE "Alba SOFTWARE" (all software distributed within the Alba hardware product) ON THIS DEVICE IS LICENSED TO YOU, YOU DO NOT OWN IT. BY USING THE SOFTWARE ON THE DEVICE, YOU ARE THUS GIVING YOUR CONSENT TO BE BOUND BY THIS AGREEMENT. IF YOU DO NOT AGREE WITH ANY PART OF THIS EULA, Alba WILL NOT LICENSE THE SOFTWARE

TO YOU. IN SUCH A CASE, PROMPTLY SEE YOUR VENDOR OR CONTACT Alba DIRECTLY in order to FIND an adequate solution to this disagreement. On first use you may be required to accept license agreements, terms and conditions for third party software supplied with the device additional to the terms set out here.

- GRANT OF LICENSE Subject to the terms and conditions of this license, Alba grants you the nonexclusive right to use the software within the Alba hardware product. The Alba SOFTWARE can only be used on the Alba manufactured product that it is delivered with
- 2. TITLE You have no title, ownership rights, rights to trade secrets, or intellectual

Troubleshooting section of these instructions, or online at www.argos-support.co.uk If you still require further assistance, call one of our experts on 0207 744 0346.

rights to the Alba SOFTWARE.

3. LIMITATIONS - You may not alter, decrypt, disassemble, decompile, or reverse engineer in part or in whole the Alba SOFTWARE except as permitted by mandatory applicable law.

4. COPYRIGHT / INTELLECTUAL RIGHTS – The Alba SOFTWARE is protected by the laws of England and Wales, United States and other applicable International Copyright and intellectual property laws and treaties.

5 NO WARRANTY / LIMITED LIABILITY

A. Alba SOFTWARE is licensed to you.

B. Alba makes not guarantees either expressed or implied as to the correctness, accuracy, reliability, fitness of use for a particular purpose or otherwise of its SOFTWARE. This does not affect your consumer rights set out in the Consumer Rights Act 2015

6. LICENSED COMPONENTS – Within the Alba SOFTWARE are components licensed to Alba and/or its partners and/or suppliers and such licensors reserve rights that may not be expressed herein. Alba's licensor(s) makes no warranties, express or implied, including, without limitation, the implied warranties of merchantability and fitness for a particular purpose, regarding the licensed materials. Alba' licensor(s) does not warrant, guarantee or make any representations regarding the use or the results of the use of the licensed materials in terms of its correctness, accuracy, reliability, or otherwise. You assume the entire risk as to the results and performance of the

If you require any technical guidance or find that your product is not operating as intended, a simple solution can often be found in the 14 ALBA Safety information licensed materials. Where the exclusion of implied warranties is not permitted by some jurisdictions, this exclusion may not apply to you.

In no event will Alba's licensor(s), and their directors, officers, employees or agents (collectively Alba's licensor) be liable to you for any consequential, incidental or indirect damages (including damages for loss of business profits, business interruption, loss of business information, and the like) arising out of the use of inability to use the licensed materials even if Alba's licensor has been advised of the possibility of such damages. Where some jurisdictions do not allow the exclusion or limitation of liability for consequential or incidental damages, the above limitations may not apply to you.

7. ILLEGAL USE - You cannot use the Alba SOFTWARE to engage in illegal activities. including the reproduction, storage and/or distribution of copyrighted materials that you do not have the express written consent to.

8. TRANSFER – You can permanently transfer your rights to the Alba SOFTWARE through the transfer or the sale of your Alba hardware product to a second party. You must not retain any copy of the software, upgrades, versions, or documentation, and the party to whom you transfer the agreement must make written notice that he accepts the conditions of this EULA.

9. TERMINATION - You may terminate this agreement at any time, at which point you cannot use the Alba SOFTWARE. To do so, you must destroy all originals and copies of the Alba Software and all documentation. You can write to Alba Troubleshooting section of these instructions, or online at www.argos-support.co.uk If you still require further assistance, call one of our experts on 02.07.744.0346. for instructions on having the software removed from your device. This license will terminate automatically (without notice from Alba) if any part of this license agreement is violated.

 $1\overline{0}$ . DECOMPOSITION – If any part or condition of this agreement is held by governing law to be invalid or unenforceable, such part will be enforceable to the extent allowed by law and will have no effect on any other sections of this agreement.

GOVERNING LAW – This license is governed under the law of England and Wales, If you have any questions about this end user license agreement please write to Argos Ltd (owner of the Alba Brand), 489 Avebury Boulevard, Milton Keynes, MK9 2NW, UK. Argos declares that this device is in compliance with the essential requirements and other relevant provisions of Directive 1999/5/EC.

A copy of the declaration of conformity can be obtained from: Argos Ltd.

489-499 Avebury Boulevard Milton Keynes, MK9 2NW, UK



If you require any technical guidance or find that your product is not operating as intended, a simple solution can often be found in the 16 ALBA Safety information

#### Open Source Software Offer

The software bundled with this product may include software files subject to certain open source license requirements. Such open source software files are subject solely to the terms of the relevant open source software license. Such open source software is provided on an "AS IS" basis to the maximum extent permitted by applicable law.

For the open source files contained herein, please access "Open source license" section located at: Settings\About phone\Legal information on the device for the relevant copyright and licensing terms. You may obtain a copy of Apache License, Version 2.0 at http://www.apache.org/licenses/LICENSE-2.0.

You may also obtain a copy of GNU General Public License, Version 2 at the Free Software Foundation, INC, 51 Franklin Street, Fifth Floor, Boston, MA 02110-1301, USA. Until the date that is three years after our last shipment of this product, you may obtain a copy of the source code corresponding to the binaries for any GPL-Licensed file by contacting Argos customer service at http://www.argos.co.uk and Argos will send you a link to such source code or will provide instructions to get the source on a physical medium. This offer is valid to anyone in receipt of this information.





You'll be up and running in no time

## Ready? Let's begin...

Please read these instructions carefully.

They contain important information which will help you get the best from your Alba phone and ensure safe and correct installation and operation.

If you require any further assistance, our technical experts are happy to help.

For full details, refer to the product support section at the end of these instructions.

You'll be up and running in no time

#### Accessories









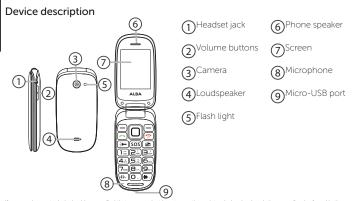




Docking station

Troubleshooting section of these instructions, or online at www.argos-support.co.uk If you still require further assistance, call one of our experts on 0207 744 0346.

You'll be up and running in no time



If you require any technical guidance or find that your product is not operating as intended, a simple solution can often be found in the 22 ALBA Getting to know your phone

You'll be up and running in no time

**Button description** 

- Navigation key: within a menu, press Up, Down, Left or Right to scroll through menu options. In standby mode, press to access main menu.
- 2. OK key: press to access the main menu in standby mode, press to confirm a selection
- Left/Right soft key: press to perform the function currently displayed in the bottom left/right corner of the screen.
- 4. Dial key: answer all calls, make calls from SIM1/SIM2 card, view call logs in standby mode.
- End/Power kev: press and hold to turn on/off the device, end a call or reject an incoming call, return to the standby mode.



Troubleshooting section of these instructions, or online at www.argos-support.co.uk If you still require further assistance, call one of our experts on 0207 744 0346.

You'll be up and running in no time

#### **Button description**

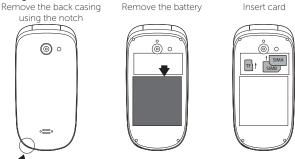
- 6. Torch: press to turn ON/OFF
- 7. Radio: to browse radio stations
- 8 SOS: to make a SOS call
- 9. \* Key: press to popup the symbols screen when entering text.
- 10. # Key: in standby mode, Long press # key can switch between the silent mode and General mode. Press to switch the input methods when entering text.
- 11. O Key: press to enter Space when editing text..



If you require any technical guidance or find that your product is not operating as intended, a simple solution can often be found in the 24 ALBA Getting to know your phone

You'll be up and running in no time

#### Assembling

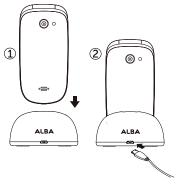


 $\textbf{Troubleshooting} \ section \ of these \ instructions, or \ online \ at \ \textbf{www.argos-support.co.uk} \ \text{If you still require further assistance, call one of our experts on 0207.744 0346.}$ 

You'll be up and running in no time

## Using the docking station

Your mobile phone is provided with a docking station. You can use it to charge your device and as a base.



If you require any technical guidance or find that your product is not operating as intended, a simple solution can often be found in the **26 ALBA** Getting to know your phone

You'll be up and running in no time

#### Icon description



Vertical bars indicate the signal strength of the GSM network signal. Five bars indicate that your current position has the best recep-tion.



Indicates the battery charge level



Indicates you have one or more unread mes-sages.



Indicates there is a missed call.



Indicates that the alarm clock is on.



Indicates your phone is in "Silent" mode



Indicates earphones are connected to the 3.5mm jack socket



Indicates you are using Bluetooth

Troubleshooting section of these instructions, or online at www.argos-support.co.uk If you still require further assistance, call one of our experts on 0207 744 0346.





You'll be up and running in no time

### Turning ON/OFF

To turn your phone on,

- 1. Press and hold the End/Power key.
- 2. Enter your PIN and press OK if necessary.

When the setup wizard opens, customise your phone as desired by following the screen.

If the battery remains fully discharged or removed from the phone, the time and date will be reset.

3. To turn your phone off, press and hold the End/Power key.

#### Making a call

- 1. In the device's homescreen, enter a phone number.
- For an international call, do not forget to enter the country code.
- 2. Press the Dial key to dial the number.
- 3. To end the call, press the End/Power key.

You'll be up and running in no time

#### Answering a call

- When a call comes in, press the Dial key.
- 2. To end the call, press the End/Power key.

#### Adjusting the volume during a call

During a call, press the Navigation key UP to increase the volume and the Navigation key Down to decrease it.

#### Accessing all menus

- From the homescreen, press the OK key.
- 2. Use the Navigation Key to choose the desired operation and press the OK key to enter the selected operation.

You can exit a menu and return to standby mode by pressing the Right Soft key or the End kev.

Troubleshooting section of these instructions, or online at www.argos-support.co.uk If you still require further assistance, call one of our experts on 0207 744 0346.

You'll be up and running in no time

## Changing your ringtone

- 1. From the homescreen, press the OK key.
- 2. Select Settings > Profiles.
- 3. Select the desired profile and select Options with the Left soft key.
- 4. Scroll down to select Customize and press the OK key.
- 5. Customize your notifications and sounds

# Adding a new contact

- 1. From the homescreen, select the Right soft key to open the Phonebook.
- Press the Left soft key to open Options, then New.

press the Left soft key to save.

Select the storage location.
 Enter the contact information and

#### Calling a recently dialled number

1. In the device's homescreen, press the Dial key.

Scroll left or right to a call type.

Scroll up or down to a number or name.

2. Press the OK key to view details of the call or to dial the number

If you require any technical guidance or find that your product is not operating as intended, a simple solution can often be found in the

32 ALBA Using your phone

You'll be up and running in no time

## Creating an SMS

- From the homescreen, press the OK key and select Messages.
- 2. Select Write Message and select the OK key to choose a recipient.
- 3. Press the Left soft key to select Options, then OK.
- Press the Navigation key Down to enter text.

To switch between the input methods. press # and select an option.

Enter your text.

2. Press the Left soft key to select Options, then Send.

ABC, Abc, abc modes

Press an appropriate alphanumeric key until the character you want appears on the display.

123 mode

Press an appropriate alphanumeric key to enter a number

Writing language

Select a language for your SMS. To use other features for text input

- To move the cursor, press the Navigation key.
- To delete characters one by one, press Clear
- To delete words quickly, press and hold Clear
- To insert a space between characters. press 0.

Troubleshooting section of these instructions, or online at www.argos-support.co.uk If you still require further assistance, call one of our experts on 0207 744 0346.





Help is always at hand

#### Troubleshooting

Unable to turn on: press the power on key for over 1 second. Check if the battery is properly connected. Please remove and install it again, retry to turn on. Check if battery is appropriately charged.

Unable to connect network: weak signal.

Please Try and move to a location with strong signal and try connecting to the network again. Please ensure that you are not beyond the network coverage of service providers. Please ensure you have a valid SIM card. Please contact your network provider for further information.

Poor quality of calling:Please check if the sound volume is tuned improperly In an area with poor receiving condition, example: basement, the signal might be weak. Try reaching a location with stronger signal reception and call again.

While using the mobile phone in the peak period of communication, like commute time, you may be unable to call because of line congestion.

Help is always at hand

## Help and assistance

If you require any technical guidance or find that your Alba phone is not operating as intended, a simple solution can often be found in the Troubleshooting section of these instructions or online at www.argos-support.co.uk

If you still require further assistance, call one of our experts on 0207 744 0346\*. To help

| live us give you a fast and efficient service please have the following information ready: |  |                                |
|--|--|--------------------------------|
| Model Ref.   |  | You can find these on          |
| Serial number  |  | the rating plate - a small     |
|  |  | information panel (usually a   |
|  |  | sticker or metal plate) on the |
|  |  | rear of your product           |
| Date of purchase   |  | This will be shown on your     |
|  |  | receipt                        |

Local call rates applies\* Lines open 8am-7pm Monday to Saturday and 10am-4pm Sunday, \*Calls to Argos enquiry lines may attract a charge and set up fee from residential lines depending on your call plan/tariff. Mobile and other providers costs may vary, see www. bt.com/pricing for details. For security and training purposes, telephone calls to and from customer service centres may be recorded and monitored. Calls from Republic of Ireland will attract international call charges.

Troubleshooting section of these instructions, or online at www.argos-support.co.uk If you still require further assistance, call one of our experts on 0207 744 0346.

Help is always at hand

#### **Environmental Considerations**

Protection of the environment is an important concern to Alba. In order to put this concern into tangible actions, Alba has consciously included a set of methods that favour a respect for the environment into the entire cycle of its products; from fabrication to consumer usage, to final disposal. Batteries: If your product contains a detachable battery pack, you should only dispose of it in a designated collection point for used batteries.

The Product: The crossed-out wheelie bin symbol on your product signifies that it falls into the category of electric/electronic equipment. Products of this type contain substances that are potentially dangerous to the environment and to human health. Therefore, you should not dispose of the Alba electronic device in a regular trash. As such, the current European directives ask that this device be collected: at places of distribution in the case of a purchase of a similar electronic product. At locally created disposal areas (waste disposal centres, sorted trash system, etc.). By doing this, you are actively participating in the reuse and recycling of disposed electronic and electric equipment that could have potential effects on the environment and human health

If you require any technical guidance or find that your product is not operating as intended, a simple solution can often be found in the 38 ALBA Product support

## Product support Help is always at hand

# **ALBA**

# Your Alba Guarantee

This product is guaranteed for twenty four months from the date of original purchase. Any defect that arises due to faulty materials or workmanship will be repaired free of charge (or if applicable the product will be replaced or the purchase price refunded) where possible during this period by the dealer from who your purchased the unit.

#### The guarantee is subject to the following provisions: repair.

- · The guarantee does not cover accidental damage, misuse, cabinet parts, knobs or consumable items.
- The product must be correctly installed and operated in accordance with the instructions contained in the manual.
- It must be used solely for domestic purposes. The guarantee will be rendered invalid if the product is resold or has been damaged by inexpert

- Specifications are subject to change without notice
- Alba disclaim any liability for loss or damage arising from the breakdown of the product.
- This guarantee is in addition to and does not diminish your statutory or legal rights.

Troubleshooting section of these instructions, or online at www.argos-support.co.uk If you still require further assistance, call one of our experts on 0.207.744 0.346.

Help is always at hand

#### Sar

After the labortory measurement, this mobile phone SAR value is:

Head: 0.466W/kg(10g)

Body: 1.499 W/kg(10g)

Argos declares that this device is in compliance with the essential requirements and other relevant provisions of Directive 1999/5/EC. A copy of the declaration of conformity can be obtained from: Argos Ltd. 489-499 Avebury Boulevard, Milton Keynes, MK9 2NW, UK

If you require any technical guidance or find that your product is not operating as intended, a simple solution can often be found in the Troubleshooting section of these instructions, or online at www.argos-support.co.uk If you still require further assistance, call one of our experts on 0207 744 0346.

40 ALBA Product support



# ALBA

Contact: www.argos-support.co.uk Helpline: 0207 744 0346

PN: 115027

