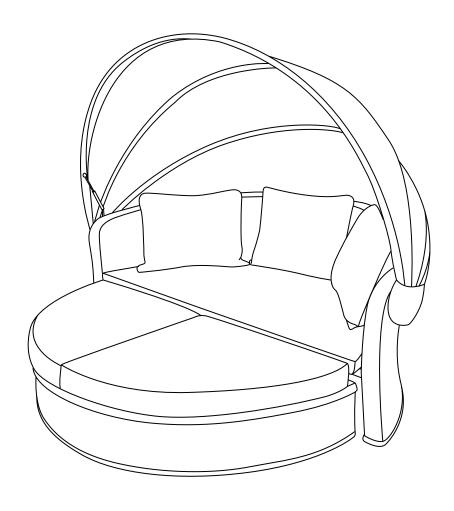
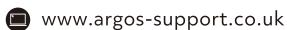
Argenta Rattan Day Sofa



Spare Parts



■ Help@ClickSpares.co.uk

0370 112 1928

Customer Support

0345 640 2020



Safety and Care Advice

Product Details

Grey 460/4392

IMPORTANT, RETAIN FOR FUTURE REFERENCE: READ CAREFULLY.

- Keep children and animals away from the work area, small parts could choke if swallowed.
- Make sure you have enough space to layout the parts before starting.
- This product has been constructed to be used in the domestic environment only and not for commercial purposes.
- Make sure you have enough space to layout the parts before starting.

- Assemble the item as close to its final position (in the same room) as possible.
- Assemble on a soft level surface to avoid damaging the unit or your floor.
- Remove all fittings from the plastic bags and separate them into their groups.
- Do not stand or put weight on the product during assembly, this could cause damage.



• We do not recommend the use of power drill/drivers for inserting screws

as this could damage the unit. Only use hand screwdrivers.

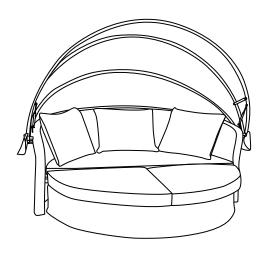
- Parts of the assembly will be easier with 2 people.
- Dispose of all packaging carefully and responsibly.

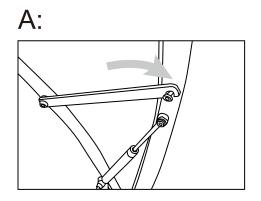
Additional Guidance

- Assemble all parts and bolts loosely during assembly, only once the product is complete should you fully tighten the bolts.
- Regularly check and ensure that all bolts and fittings are tightend properly.
- The unit weight approximately 35 kgs
- Do not fully tighten all screws until assembly is completed.
- Maximum safe seated weight: 280 kgs.
- Only clean using a damp cloth and mild detergent, do not use bleach or abrasive cleaners.
- Make sure each screw matches the corresponding figure to ensure correct assembly.
- From time to time check that there are no loose screws on this chair.
- This product should not be discarded with household waste. Take to your local authority waste disposal centre.

Sainsbury's Argos is a trading name of both: Argos Limited, Registered office: 489-499 Avebury Boulevard, Milton Keynes, United Kingdom, MK9 2NW, registered number: 01081551 (England and Wales); and Sainsbury's Supermarkets Limited, Registered office: 33 Holborn, London, EC1N 2HT, registered number: 03261722 (England and Wales). Both companies are subsidiaries of J Sainsbury's plc.

Open the canopy

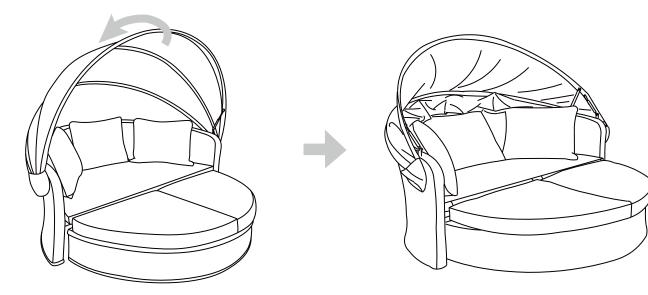




NOTE: Please open the canopy competly, then lock the canopy as shown in diagram A.

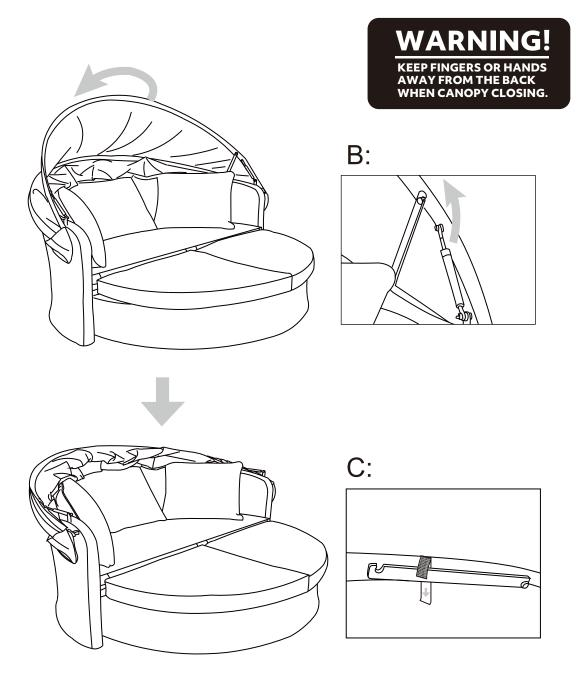
2 Close the canopy





3

Close the canopy



NOTE: Please loosen the lock as shown in diagram B, then close the canopy competly. After the canopy closed please secure the lock bar with velcro tape as shown in diagram C.