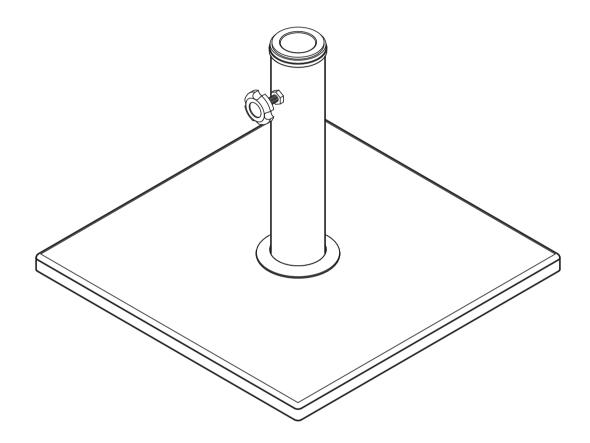
# **Granite Base**

309/8363





# **A Safety and Care Advice**

#### **Product Details**

Granite Base 309/8363

#### IMPORTANT, RETAIN FOR FUTURE REFERENCE: READ CAREFULLY.

• Check you have all the components and tools listed on pages 2.

• Keep children and animals away from the work area, small parts could choke if swallowed.

• Make sure you have enough space to layout the parts before starting.

• Do not stand on the product, this could cause damage.

• Assemble the item as close to its final position (in the same room) as possible.

• Assemble on a soft level surface to avoid damaging the unit or your floor.


• Dispose of all packaging carefully and responsibly.

#### **Care and Maintenance**

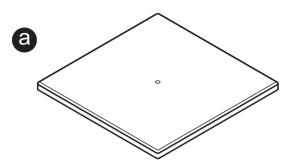
• Only clean using a damp cloth and mild detergent, do not use bleach or abrasive cleaners. • From time to time check that there are no loose screws on this unit.

• This product should not be discarded with household waste. Take to your local authority waste disposal centre.

## **Base Components**




Steel Tube X1(Dia.4.8 x H 24 cm) Base X1(L38 x W 38 x H 2.4 cm)

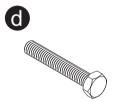




Screw Knob X1 (Preassembled)

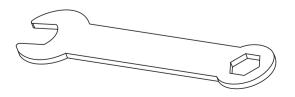


Plastic Washer X1



connecting screwrod X1

### **Tool required**



### **Base Assembly**

