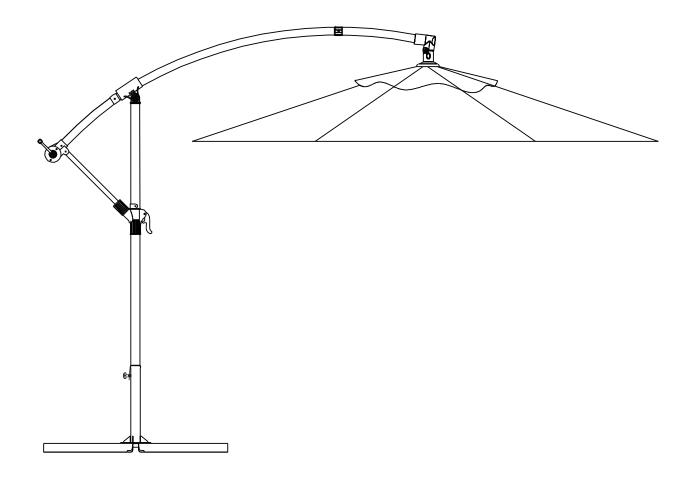
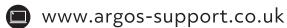
2.5M Parasol



Spare Parts



■ Help@ClickSpares.co.uk

0370 112 1928

Customer Support

0345 640 2020



Safety and Care Advice

Product Details

295/2644 797/1060

IMPORTANT, RETAIN FOR FUTURE REFERENCE: READ CAREFULLY.

- Keep children and animals away from the work area, small parts could choke if swallowed.
- Make sure you have enough space to layout the parts before starting.
- This product has been constructed to be used in the domestic environment only and not for commercial purposes.
- Assemble the item as close to its final position (in the same room) as possible.
- Assemble on a soft level surface to avoid damaging the unit or your floor.



 We do not recommend the use of power drill/drivers for inserting screws

as this could damage the unit. Only use hand screwdrivers.

- Parts of the assembly will be easier with 2 people.
- Dispose of all packaging carefully and responsibly.

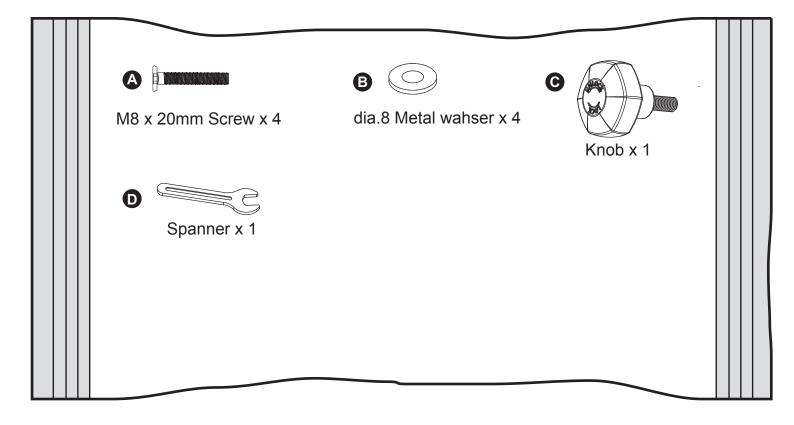
Care and maintenance

- •Only clean using a damp cloth and mild detergent, do no use bleach or abrasive cleaners.
- From time to time check that there are no loose screws on this parasol.
- •To prolong the life of this unit, we recommend it is stored inside duringwinter or extended periods of bad weather.
- •Make sure each screw matches the corresponding fgure to ensure correct assembly.
- •This product should not be discarded with household waste. Take to your local authority waste disposal centre.

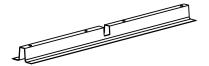
Additional Guidance

- Assemble all parts and bolts loosely during assembly, only once the product is complete should you fully tighten the bolts.
- Regularly check and ensure that all bolts and fittings are tightend properly.
- This product is compliant BS EN581-1

Fittings (Shown to scale)



Components - Parts

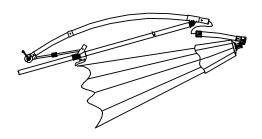




1 Foot x1

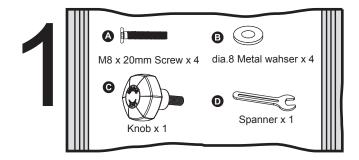


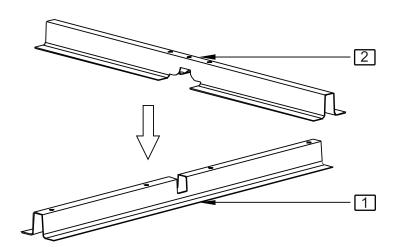




3 Base tube x1

4 Parasol x1



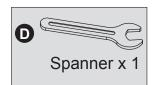


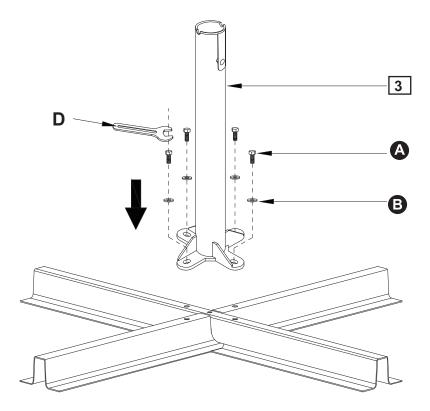
important : Suggest to complete this product assembly by two person.

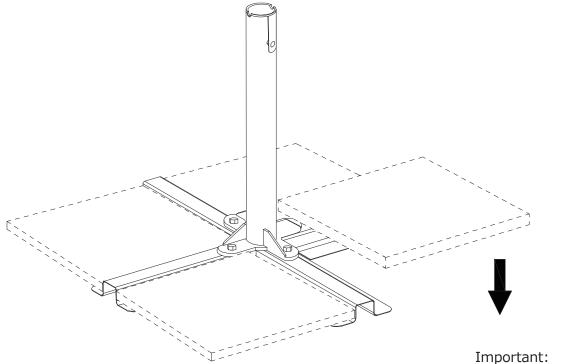
2





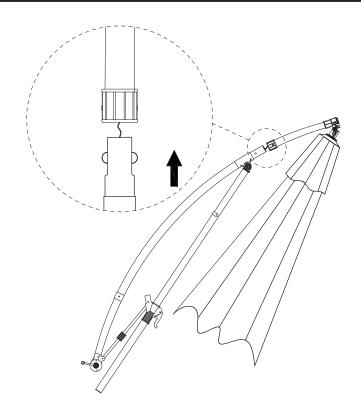




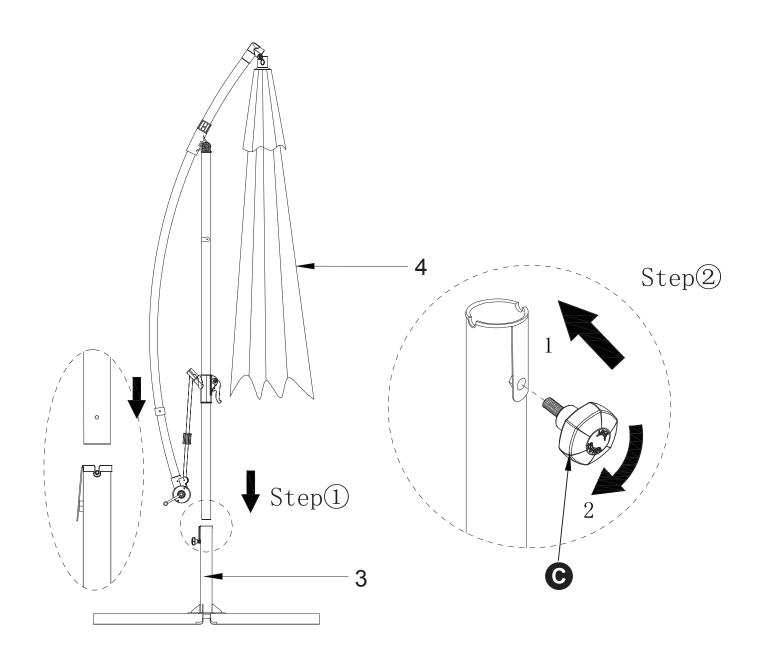


Important: 4 pcs parasol base not included.(parasol base are required to make the parasol more stable.)

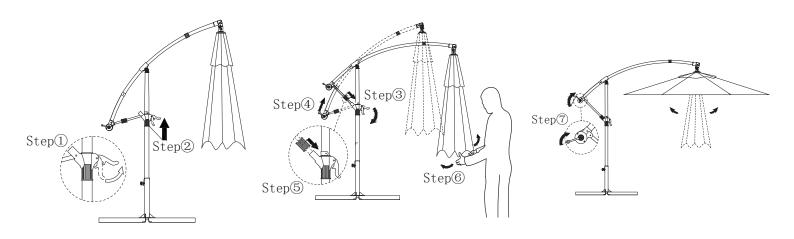
4



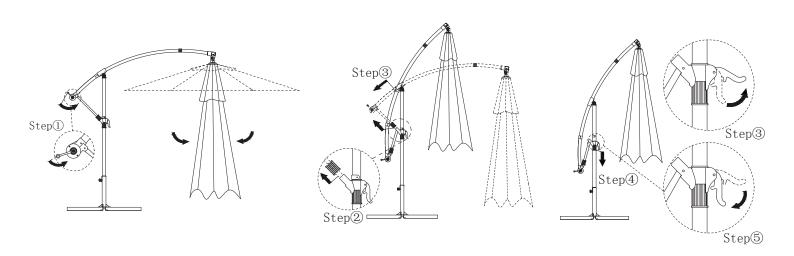


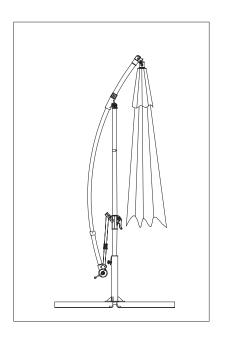


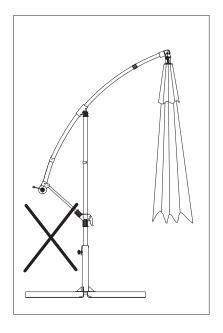
6 Open parasol

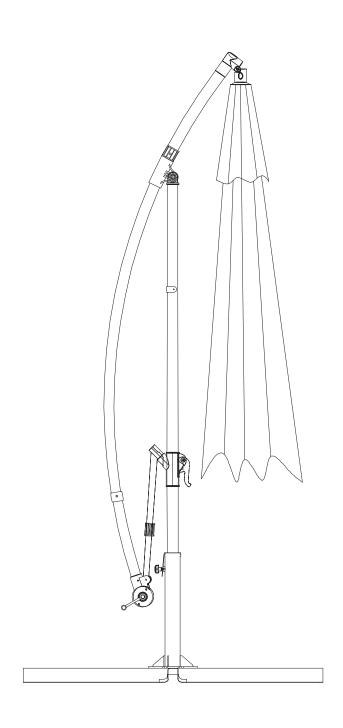


Close parasol









Important : Place the parasol as figure 1 when not in use,